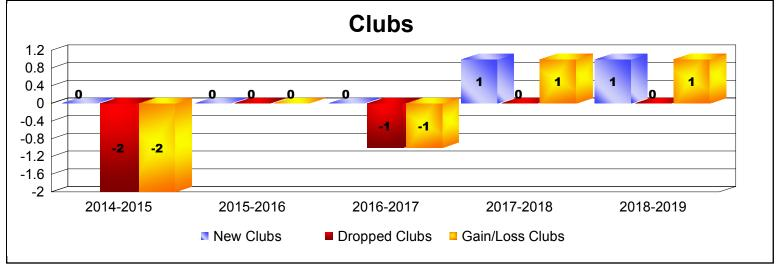
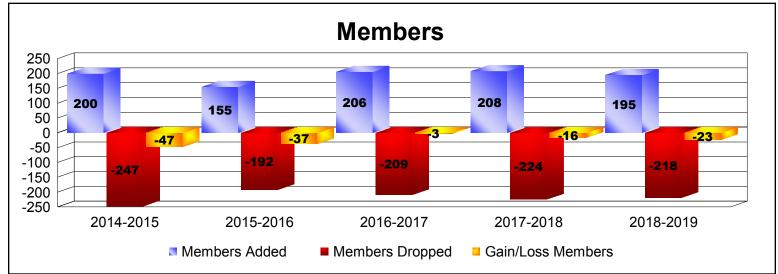
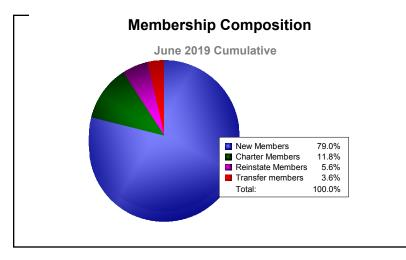
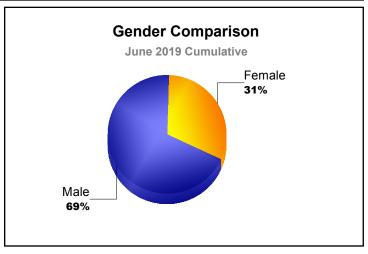
District 41 As of June 2019 Cumulative

Year	New Clubs	Dropped Clubs	Gain/ Loss Clubs	New Members	Charter Members	Reinstate Members	Transfer Members	Total Member Added	Total Members Dropped	Gain/ Loss Members
2014-2015	0	-2	-2	165	3	9	23	200	-247	-47
2015-2016	0	0	0	136	4	11	4	155	-192	-37
2016-2017	0	-1	-1	190	0	9	7	206	-209	-3
2017-2018	1	0	1	176	21	4	7	208	-224	-16
2018-2019	1	0	1	154	23	11	7	195	-218	-23
Average	0	-1	0	164	10	9	10	193	-218	-25









MBR0065 Page 1 of 1 10/3/2019 3:09:33PM